# Superior Product Design for Ultra-Strength



### High-strength Ultrum<sup>™</sup> Alloy, Made in the USA

t's as strong as steel, but will never rust. Ultrum<sup>™</sup> is a 6005-T5 alloy, with a minimum ultimate strength of 35,000 psi.



Ultrarail<sup>™</sup> – 20% more aluminum in all our rails, with a full 8 ribs inside Maintains Ultra-Strength even when punched for pickets.



### Our pinched spear tops show more detail than most competitors

We put more dimension into our version; the more pronounced ribs add structural integrity as well as architectural appeal.



Factory assembled, with stainless-steel fasteners For structural integrity and strength you can count on.




All gates are fastened and 100% welded at all connections and joints Designed to stand up to the rigors of everyday use.



# Powercoat<sup>™</sup> Finish—panels, gates,

posts and designer accessories Powercoat is twice the thickness and hardness of a typical baked enamel finish. Meets AAMA 2604-5 standards for the ultimate in durability and UV protection.

Even the way we pack and ship your fencing is more than anyone expects, or any competitor will attempt. Fencing sections are factory assembled and placed in a corrugated shipping box, interleaved with foam padding between sections and nylon strapped together, so there's no shifting and no rubbing. Your fence arrives fully assembled and ready to be professionally installed.



### Over-the-top architectural details can really make a difference

Multiple grades of pickets and posts for every performance level 5%" Square Pickets, 3/4" Square Pickets, and exclusive Ultra<sup>™</sup> Fluted <sup>5</sup>/<sub>8</sub>" x 1" Pickets

Finials, butterflies, scrolls and circles take your fencing to a new level Combine these heavy-duty cast accessories for truly distinct designs

Nine colors are standard at Ultra; same price, same delivery time Custom colors are even available with a modest up-charge

20 FE

s Z



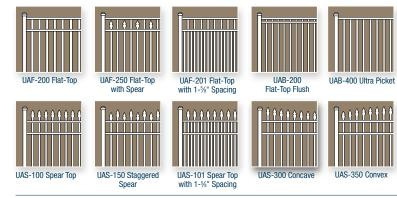
### Designer Accessories

The Ultra Aluminum<sup>™</sup> cast aluminum designer accessories include scrolls, butterflies, circles and two styles of finials, all available in the same Powercoat<sup>™</sup> finish for a perfect accent.



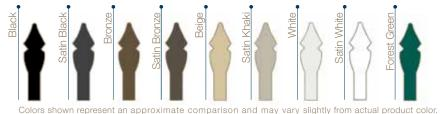
### Design Options

Ultra Aluminum<sup>™</sup> Fencing is available in a wide selection of design configurations. Residential available in 3-13/16" or 1-5/8" spacing. Commercial available in 3-5/8" or 1-1/2" spacing.



### Colors

Ultra Aluminum<sup>™</sup> Fencing, Railing, Gates and Designer Accessories are available in nine classic colors as well as custom specified hues. All colors are applied with a special Powercoat<sup>™</sup> finish to resist harsh weather and heat.



### Ultra Aluminum<sup>™</sup> Lifetime Warranty



Ultra Aluminum<sup>™</sup> fence and railing products are guaranteed for life against defects in workmanship and/or materials. The Powercoat™ finish on all fencing and railing by Ultra Aluminum<sup>™</sup> is guaranteed for life against cracking, peeling or chipping. Visit our website for more information and a copy of the warranty.



Environmentally Responsible

Ultra Aluminum<sup>™</sup> is proud to use recycled aluminum in our products. Aluminum is the most commonly recycled metal in the world. Our Powercoat™ coating process is environmentally friendly and virtually pollution-free.



We're Made In The USA Jltra Aluminum<sup>™</sup> is proud to only use American-made components in all its products. Ultra Aluminum Fencing is designed, produced and assembled in the U.S.A. Always look for the Made In the U.S.A. label when deciding which fence products to use.









### Fencing Specifications







FENCING = RAILING Ultra and the picket caps logo is a registered trademark of Ultra Aluminum Manufacturing Inc.

Pickets		5∕%" sq. x .050	¾" sq. x .055
Ultra Picket		1" x ⅔" x .062	
Light Commercial Picket		5/8" x 1" x .050	
Rails	Top Wall	1 1⁄8" x .062	1 ¾" x .065
	Side Wall	1" x .080	1 ¼" x .088
Lower Rail			
	Side Wall	¾" x .070	1" x .070
	Bottom Wall	1 1⁄8" x .070	1 ¾" x .070
Standard Posts		2" sq. x .060	2" sq. x .080
		2" sq. x .080	2" sq. x .125
		2" sq. x .125	2 ½" sq. x .100
		2 ½" sq. x .100	3" sq. x .125
Gate Posts		2" sq. x .125	3" sq. x .125
		2 ½" sq. x .100	4" sq. x .125
Picket Spacing		3 <sup>13</sup> /16"	3 5%"
		1 <sup>5</sup> %" optional	1 ½" optional
Ultra Picket		3 1/16"	
Post Spacing		72 ½" on center	72 ½" on center
			8' wide optional
Heights Available		36" 42" 48"	36" 42" 48"

Residential Commerci Series Series



PONDEA TOUGH COATES

NADRA

UA 02 1/18

AFA M





# Residential and Commercial Series

it to the li

### Fencing/Gates





### Fencing/Gates

## How to tell you're getting genuine Ultra Aluminum™ Fence or Rail.

It's in the details. The inner strength of the aluminum alloys we use. The quiet strength of the extra ribs inside Ultrarails<sup>™</sup>. The depth

## Residential and Commercial Fencing

Discover that all brands of ornamental fencing are not the same. Let's explore some architectural options for our residential and commercial fencing.

Ultre Aluminum<sup>™</sup> makes a scale of fencing for every neighborhood and home style. All fence sections come factory pre-assembled in 6' lengths with a broad offering of heights—4', 4-1/2', 5', and 6'. Custom lengths and heights are available by special order. Each section easily follows modest changes in grade along your property lines, or can be factory designed to conform to more prominent hills and valleys.





### STRENGTH TES



n independent test lab pushed our encing and our competitors' to their limits. The Rail Strength Test revealed the extra pressure that Ultrarail™ can withstand on a daily basis, surpassing one competitor's product by nearly 100%.


An independent lab's accelerated weathering test shows that our exclusive Powercoat<sup>™</sup> finish maintains higher levels of UV Protection compared to other leading manufacturers' finishes.





LIGHT COMMERCIAL provides strength and value with a unique, bold picket design.

> 1" X 1-1 5/8" X 1" PICKET



Residential and Commercial Series also available in Premium grade, featuring a 2-piece fully encased rail that provides additional strength and hides the fasteners.







has larger-scale components for heavier-duty performance.

ECLIPSE<sup>™</sup> PRIVACY the ultimate in heavy-duty, low-maintenance privacy and security.







OUR FENCE AND GATES ARE SPECIALLY DESIGNED FOR SAFETY AROUND POOL ENCLOSURES.

## Pool Fencing

Fence designs from Ultra Aluminum<sup>™</sup> meet all the stringent BOCA pool safety codes, and to enhance your property at the same time. Most notably, the bottom rail can be flush with the bottom of the fence, so no pickets are exposed.

All pool fence sections come factory pre-assembled in 6' lengths with a broad offering of heights-4', 4-1/2', 5', and 6'. Custom lengths and heights available.

> ARCHED WALK GATE WITH CUSTOM ABBOR

### Walk and Drive Gates

Matching Walk and Drive Gates can typically be manufactured in widths ranging from 3' – 28' and in heights from 3'- 8'. Please consult your sales representative for variations.

Larger drive gates and estate gates are also available by custom order.

Each pool gate is available with self-closing and self-latching hardware and specially designed keyed entry.

STANDAR

ARCHED DRIVE GATE



